

## Pass & Seymour

# Turnlok® Locking Devices Extra-Hard Use Plugs & Connectors 3 Wire 15, 20 & 30A; 125 & 250V, 277VAC

PSL515, CRL515, PSL615, PSL715, L520, CRL520, L620, CRL620, L720, L530, CRL530, L630, CRL630, L730

## Tough enough for industrial environments.

Every component of these durable plugs and connectors are built to offer the lowest installed cost with maximum durability. Quick-thread assembly screws install four times faster than competitive product and backed-out screws come ready-to-wire. The rugged easy-to-grip nylon housing, clear thermoplastic terminal chambers as well as highstrength brass alloy blades and contacts combine to give P&S the premium selection of Turnlok plugs and connectors.



#### FEATURES & BENEFITS

#### Rounded back contour reduces snags and hangups on the job site.

Visible stamped NEMA configuration and device rating.



Industrial-strength, brass alloy plug blades and connector contacts resist heat rise, provide excellent conductivity.

Raised ribs provide non-slip gripping profile for turning to lock and unlock.




**Double dovetail** design provides superior protection against cord pull-out forces.

Scallop shell design provides non-slip gripping

Impact- and corrosion-resistant durable nylon 6/6 shell material.

L630C & L630P



surface for insertion and withdrawal.

Quick-thread assembly screws and cord-grip screws come backed-out, ready-to-wire. Installs four times faster.

#### New-design external cord grips provide visible assurance of safe and proper cord retention.

Integral flexible rubber cord grommet conforms to and seals around SO cord to provide protection from oils. water, or chips entering wiring chamber.

#### FIELD USES/VERTICAL MARKETS

- Industrial
- Health Care
- Office

- Education
- Institutional

Retail

Hospitality/Lodging



# Turnlok® Locking Devices Extra-Hard Use Plugs & Connectors 3 Wire 15, 20 & 30A; 125 & 250V, 277VAC

### ORDERING INFORMATION

| Catalog<br>Number | Rating<br>A. V. | Description/Color                                             | Cord<br>Diameter | NEMA<br>Config. No. |
|-------------------|-----------------|---------------------------------------------------------------|------------------|---------------------|
| Connecto          | rs IP20         | Suitability                                                   |                  |                     |
| PSL515-C          | 15 125          | Black Back, White Front Body                                  | .230"690"        | L5-15R              |
| RL515-C           | 15 125          | Corrosion-Resistant                                           | .230"690"        | L5-15R              |
| SL615-C           | 15 250          | Yellow Back, White Front Body                                 | 220" 600"        | L6-15R              |
| PSL715-C          | 15 250          | Black Back, White Front Body Black Back, White Front Body     | .230"690"        | L7-15R              |
| 520-C             | 20 125          | Black Back, White Front Body                                  | .325"750"        | L5-20R              |
| 520-CBK           | 20 125          | Black Back, Black Front Body                                  | .325"750"        | L5-20R              |
| RL520-C           | 20 125          | Corrosion-Resistant,<br>Yellow Back, White Front Body         | .325"750"        | L5-20R              |
| 620-C             | 20 250          | Black Back, White Front Body                                  | .325"750"        | L6-20R              |
| RL620-C           | 20 250          | Corrosion-Resistant,                                          | .325"750"        | L6-20R              |
| 720-C             | 20 277*         | Yellow Back, White Front Body Black Back, White Front Body    | .325"750"        | L7-20R              |
| 530-C             | 30 125          | Black Back, White Front Body                                  | .325"750"        | L5-30R              |
| 530-CBK           | 30 125          | Black Back, Black Front Body                                  | .325"750"        | L5-30R              |
| RL530-C           | 30 125          | Corrosion-Resistant,<br>Yellow Back, White Front Body         | .325"750"        | L5-30R              |
| 630-C             | 30 250          | Black Back, White Front Body                                  | .325"750"        | L6-30R              |
| RL630-C           | 30 250          | Corrosion-Resistant,<br>Yellow Back, White Front Body         | .325"750"        | L6-30R              |
| 730-C             | 30 277*         | Black Back, White Front Body                                  | .325"750"        | L7-30R              |
| lugs IP2          | 0 Suitab        | pility                                                        |                  |                     |
| SL515-P           | 15 125          | Black Back, White Front Body                                  | .230"690"        | L5-15P              |
| RL515-P           | 15 125          | Corrosion-Resistant,<br>Yellow Back, White Front Body         | .230"690"        | L5-15P              |
| SL615-P           | 15 250          | Black Back, White Front Body                                  | .230"690"        | L6-15P              |
| SL715-P           | 15 277*         | Black Back, White Front Body                                  | .230"690"        | L7-15P              |
| 520-P             | 20 125          | Black Back, White Front Body                                  | .325"750"        | L5-20P              |
| 520-PBK           | 20 125          | Black Back, Black Front Body                                  | .325"750"        | L5-20P              |
| RL520-P           | 20 125          | Corrosion-Resistant,<br>Yellow Back, White Front Body         | .325"750"        | L5-20P              |
| 620-P             | 20 250          | Black Back, White Front Body                                  | .325"750"        | L6-20P              |
| RL620-P           | 20 250          | Corrosion-Resistant,                                          | .325"750"        | L6-20P              |
| .720-P            | 20 277*         | Yellow Back, White Front Body<br>Black Back, White Front Body | .325"750"        | L7-20P              |
| 530-P             | 30 125          | Black Back, White Front Body                                  | .325"750"        | L5-30P              |
| 530-PBK           | 30 125          | Black Back, Black Front Body                                  | .325"750"        | L5-30P              |
| RL530-P           | 30 125          | Corrosion-Resistant,<br>Yellow Back, White Front Body         | .325"750"        | L5-30P              |
| .630-P            | 30 250          | Black Back, White Front Body                                  | .325"750"        | L6-30P              |
| CRL630-P          | 30 250          | Corrosion-Resistant,<br>Yellow Back, White Front Body         | .325"750"        | L6-30P              |
|                   |                 |                                                               |                  |                     |

<sup>\*</sup>AC onlv.

For more information on these and other P&S products refer to our Catalog or visit our web site.

# Turnlok® Locking Devices Extra-Hard Use Plugs & Connectors 3 Wire 15, 20 & 30A; 125 & 250V, 277VAC



#### TECHNICAL SPECIFICATIONS

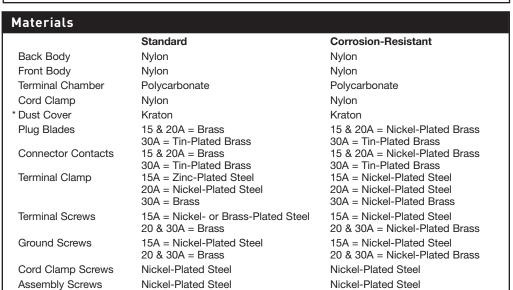
#### **3rd Party Compliance**

UL Listed, File Number E146159, Standard UL498, Attachment Plugs and Receptacles. Federal Specification WC596.

CSA Certified, File Number LR1765, Standard CSA-C22.2 No. 42, General Use Receptacles and Attachment Plugs.

Conforms to NEMA WD-1.


#### **Performance Electrical** Dielectric Withstand Voltage 15A = 1600V minimum, 20 & 30A = 2200V minimum 15A = 277VAC, 20 & 30A = 600VAC Maximum Working Voltage **Current Interrupting** Certified for current interrupting at full-rated current 30°C maximum after 50 cycles at 150% rated current Temperature Rise Mechanical Cord Accommodations Round portable service cords of diameters in accordance with the device rating as defined in UL62 Cord Grip Accommodations 15A = .230"-.690" diameter, 20 & 30A = .325"-.750" diameter 15A = Green = Ground, White = Neutral, Brass = Hot Terminal Identification 20 & 30A = "GR" and Green color = Ground, "WH" and White color = Neutral, "X", "Y", "Z" = Hot 15A = #18 AWG min. - #10 AWG max. Terminal Accommodation 20A = #18 AWG min. - #8 AWG max. 30A = #18 AWG min. - #6 AWG max. Product Identification Amperage, Voltage, 3rd Party Compliance, NEMA Configuration hot stamped onto device Environmental UL94 V2 Flammability Operating Temperature Maximum continuous +75°C, minimum -40°C without impact



<sup>\*</sup>Dust Cover available only in 20 & 30 Amp Plugs & Connectors.

#### Warranty

1 Year



Dimensions for 15 Amp Plug



Dimensions for 15 Amp Connector



Dimensions for 20 & 30 Amp Plug



Dimensions for 20 & 30 Amp Connector

#### COMPLEMENTARY DEVICES & ACCESSORIES



#### TURNLOK® LOCKING **DEVICES**

- Heavy-Duty Receptacles
- Heavy-Duty Flanged Inlets & Outlets



#### **GROUND CONTINUITY MONITORING (GCM)**

- Extra-Hard Use Straight Blade
- Heavy-Duty Turnlok®



#### STRAIGHT BLADE **PLUGS &** CONNECTORS

- Extra-Hard Use
- Heavy-Duty MaxGrip® M3



#### **TVSS & ISOLATED GROUND DEVICES**

- Construction Grade Isolated Ground
- Heavy-Duty Turnlok® Isolated Ground
- Heavy-Duty Isolated **Ground TVSS**
- Heavy-Duty TVSS
- Construction Grade **TVSS**



#### **IEC 309 INDUSTRIAL PRODUCTS**

- Fusible & Non-Fusible Mechanical Interlocks
- Fusible & Non-Fusible Safety **Switches**
- Pin & Sleeve **Devices**

#### ALSO AVAILABLE...

- Light Almond Devices
- **Decorator Devices**
- Hospital Grade Devices
- PlugTail<sup>™</sup> Devices
- Switches
- Straight Blade Receptacles
- Lighting & Fan Controls
- **GFCIs**
- Weatherproof Boxes & Covers
- Wall Plates
- Flexcor® Wire Mesh Grips
- Configurable Solutions



Legrand/Pass & Seymour P.O. Box 4822 Syracuse, NY 13221-4822

800-223-4185

North America Headquarters 60 Woodlawn Street West Hartford, CT 06110

Phone: 1.877.BY.LEGRAND (295.3472) Fax: 1.860.232.2062 www.legrand.us

Legrand Canada 570 Applewood Crescent Vaughan, ON, L4K 4B4 Phone: 905.738.9195 Fax: 905.738.9721 www.legrand.ca