

4-11/16" SQUARE BOXES – WELDED WITH CONDUIT KO'S



257F

APPLICATIONS

• RACO[®] 4-11/16" Boxes are used for a wide variety of industrial applications where larger sized conductors or wiring devices are needed and more volume is required

PRODUCT FEATURES

- Reference the Box Selection section in the front of this catalog for complete description of bracket types and features
- **NEV** • BOX-LOC[®] (MS) Bracket Box is a snap to install. Place the bracket on the open side of the stud first. Slots in the bracket engage the lip of the stud and actually crimp it as you press the bracket on the stud, quickly locking it in place
- · Combination screw heads provide for faster installation
- TKO[®] knockouts allow for design and installation flexibility
- UBS Support Welded to box, preset bend points to work with wall thickness 2-1/2" to 6"
- Red boxes, covers and extensions for dedicated life safety alarm circuits

COMPLIANCE

- (**U**) File E195978
- 600V Per U.L. 514-A, suitable for use without a bonding jumper in circuits up to 600 volts

KNOCKOUTS CUBIC INCHES STD. BAR CAT. # DESCRIPTION SIDES **BOTTOM CONDUIT** PKG. CODE (CM³) CONDUIT 4-11/16" Square Boxes, 2-1/8" Deep - Welded with Conduit KO (1) 1/2", (3) TKO[®] (1) 1/2", (3) TKO[®] (1) 1/2", (3) TKO[®] (12) TKO® 257 600V, Raised Ground 42.0 (688.2) 25 (12) TKO® 8257 600V 42.0 (688.2) 25 Raised Ground (12) TKO® 20 8257SP 600V Raised Ground 42.0 (688.2) (1) 1/2", (3) TKO® 258 600V 42.0 (688.2) (8) 1" 25 Raised Ground (1) 1/2", (3) TKO® 259* 600V Raised Ground 42.0 (688.2) (6) 1-1/4" 25 265 600V, Raised Ground 42.0 (688.2) (4) 3/4", (4) 1" (1) 1/2", (3) TKO® 25 (1) 1/2", (3) TKO® (4) 3/4", (4) 1" 25 8265 600V, Raised Ground 42.0 (688.2) 8265SP 600V, Raised Ground 42.0 (688.2) (4) 3/4", (4) 1" (1) 1/2", (3) TKO® 20 600V, Raised Ground, Painted 911-12 42.0 (688.2) (12) TKO® (1) 1/2", (3) TKO® 25 ____ Red 600V, Raised Ground, 10" #12 (1) 1/2"257SM 42.0 (688.2) (12) TKO® 25 (3) TKO® Stranded Copper Pigtail (1) 1/2" 600V, Raised Ground, 10" #12 258SM 42.0 (688.2) (8) 1" 25 (3) TKO® Stranded Copper Pigtail 600V, Raised Ground, 8" #12 (1) 1/2" 257F 42.0 (688.2) (12) TKO® 20 (3) TKO® Solid Copper Pigtail, UBS 4-11/1 6" Square Bracketed Boxes, 2-1/8" Deep – Welded with Conduit KO's 600V. Raised Ground. 8" #12 (1) 1/2" 257H 42.0 (688.2) (12) TKO® 20 (3) TK0® Solid Copper Pigtail, UBS, HM 600V, Raised Ground, 10" (1) 1/2" 257HS 42.0 (688.2) (12) TKO® 20 #12 Stranded Copper Pigtail, (3) TKO® UBS, HM NEW 257HWP Raised Ground, UBS, HM 42.0 (688.2) (12) TK0® (1) 1/2", (3) TKO® 20 (1) 1/2" 600V, Raised Ground, 8" #12 257M 42.0 (688.2) (12) TKO® 20 (3) TKO® Solid Copper Pigtail, UBS, HM 254 600V, Raised Ground, FM 42.0 (688.2) (9) TKO® (1) 1/2", (3) TKO® ||||||||| 25 600V, Raised Ground. (1) 1/2" BOX-LOC®, MS Flush, Provided 42.0 (688.2) 266 (9) TKO® 25 (3) TKO® with Far-side support (part #978)

* Not UL Rated

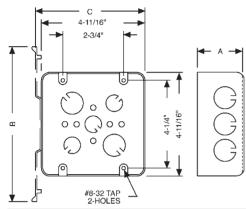


NEW

DETAILED DRAWINGS

SQUARE BOXES

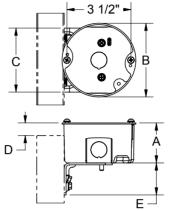
4-11/16" SQUARE CONDUIT BOXES



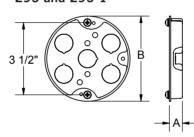
| CAT # | DIMENSIONS | | | |
|-----------|------------|--------|---------|--|
| CAT. # | A (INSIDE) | В | C | |
| 245 | 1-1/2" | - | - | |
| 246 | 1-1/2" | - | - | |
| 247 | 1-1/2" | - | - | |
| 250 | 1-1/2" | - | - | |
| 254 | 2-1/8" | 7-5/8" | 5-1/16" | |
| 258 | 2-1/8" | - | - | |
| 259 | 2-1/8" | - | - | |
| 260 | 3-1/4" | - | - | |
| 262 | 2-1/8" | - | - | |
| 266 | 2-1/8" | 4-5/8" | 6-3/16" | |
| 257, 8257 | 2-1/8" | - | - | |
| 257F | 2-1/8" | - | - | |
| 257H | 2-1/8" | - | - | |
| 257HS | 2-1/8" | - | - | |
| 257M | 2-1/8" | - | - | |
| 257SM | 2-1/8" | - | - | |
| 258SM | 2-1/8" | - | - | |
| 265, 8265 | 2-1/8" | - | - | |
| 911-12 | 2-1/8" | - | - | |
| 911-15 | 3-1/4" | - | - | |

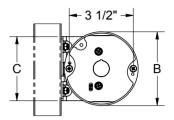
CEILING FAN SUPPORT PRODUCTS

CEILING FAN SUPPORT BOXES 291-1, 294, 294-1 (New Work)

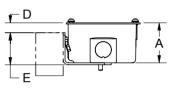


295 and 295-1

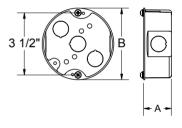




294, 294-1 (Old Work)



296 – 299

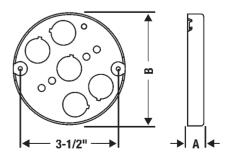


| CAT. # | DIMENSIONS | | | | |
|------------|------------|----|--------|------|--------|
| GAI. # | A (INSIDE) | В | C | D | E |
| 291-1 | 1-1/2" | 4" | 3-1/2" | 1/2" | 1-3/4" |
| 294, 294-1 | 2-1/8" | 4" | 3-1/2" | 1/2" | 1-3/4" |
| 295, 295-1 | 1/2" | 4" | - | - | - |
| 296, 296-1 | 1-1/2" | 4" | - | _ | _ |
| 299 | 2-1/8" | 4" | - | - | - |

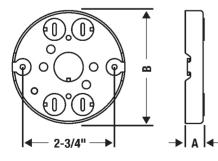
CEILING PANS

| CAT. # | DIMENSIONS | | |
|--------|------------|--------|--|
| GAI. # | A (INSIDE) | В | |
| 287 | 11/16" | 3-3/8" | |
| 292 | 1/2" | 3-3/8" | |
| 8292 | 1/2" | 3-3/8" | |
| 293 | 1/2" | 4" | |
| 8293 | 1/2" | 4" | |

CEILING PANS – 4" 293 and 8293







A68

HUBBELL